





ORCIDs: 0000 0003 4028 8777, 0000 0002 1627 7579, 0000 0003 1095 0205

True North Science Boot Camp, Mount Royal University May 26, 2021





Outline

- Introduction
- Our study
 - Research Questions
 - Methods
 - Results
 - Discussion
- What was learned

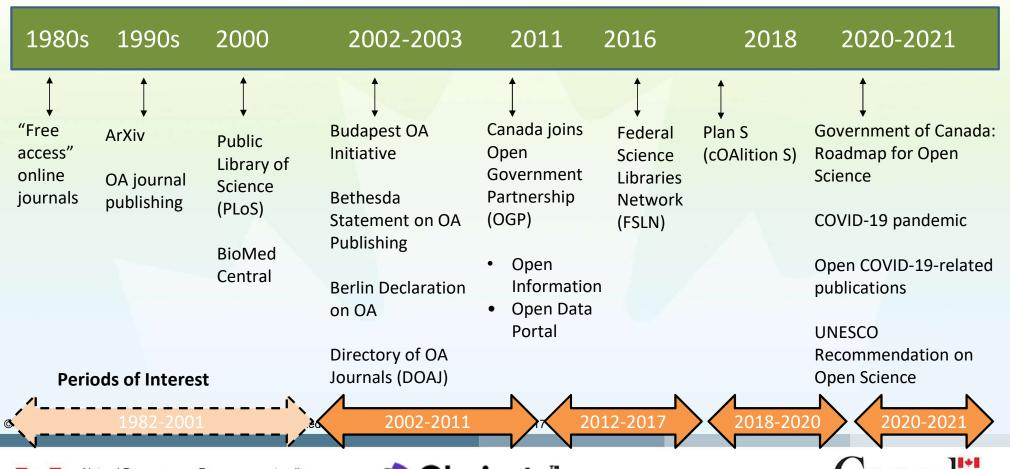






3

Open Access (OA) Timeline





Natural Resources Canada





Research Questions

- **★** Have OA mandates, Open Science (OS) initiatives, and the current global pandemic led to a growth of Open Government resources and OA publications?
 - How did the availability of open publications contribute to research impact assessment?
 - Have government researchers' publishing practices been influenced by OA mandates and publishers' OA policies?
 - Are there any disciplinary differences in OA funding, and OA publishing?









Methods

- The Web of Science (WoS) Core Collection was used to locate OA publications and citation trends in four OA variants:
 - DOAJ Gold, Other or Hybrid Gold, Green Accepted, and Green Published.
- Analysis was conducted using the WoS Core Collection and InCites Benchmarking & Analytics to form stories in government institutional repositories, citation premiums benefiting from OA publishing, Canadian funders and collaborators for OA documents, etc.
- Publication data was tabulated manually to correspond to the key OA time frames for OA impact analysis.
- 2020 data was added to see if trends remained constant or changed, either slightly or significantly.



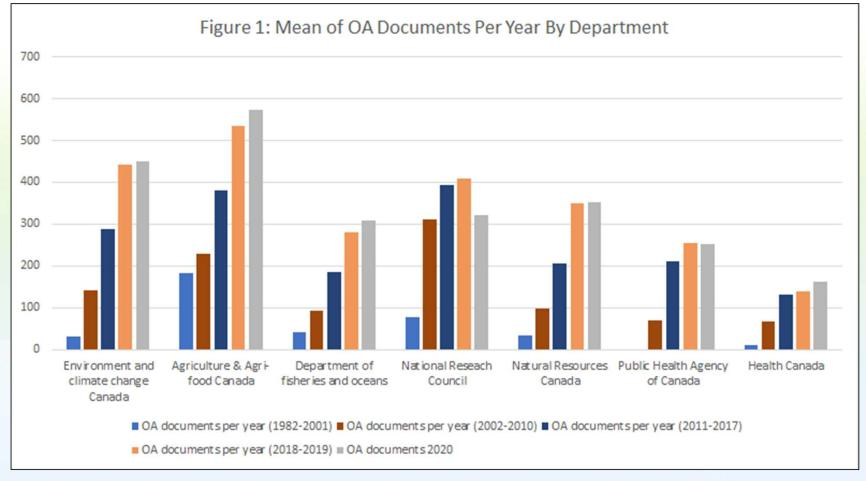






Authors: Lin, Ruccolo, & Pollock-Greenwood

OA Growth -FSLN Departments



© Her Majesty the Queen in Right of Canada, as represented by the Minister of Natural Resources, 2017



Natural Resources Canada





Trends in FSLN: OA Growth

Time Periods

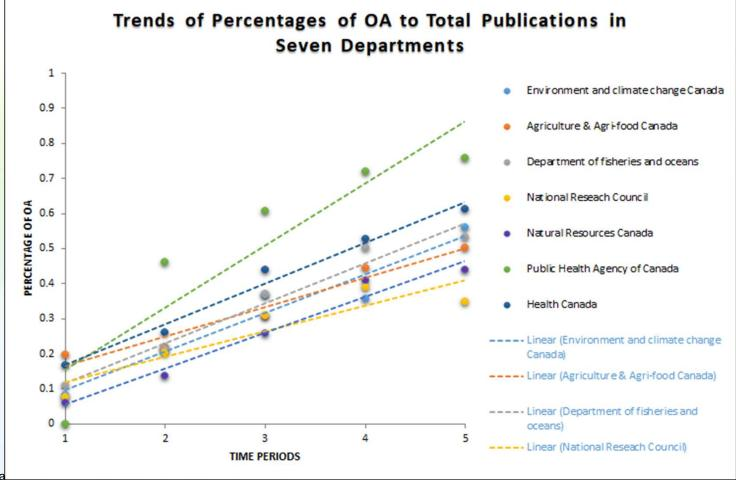
1: 1982-2001

2: 2002-2010

3: 2011-2017

4: 2018-2019

5: 2020



© Her Majesty the Queen in Right of Canada, a



Natural Resources Canada



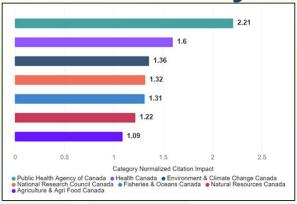


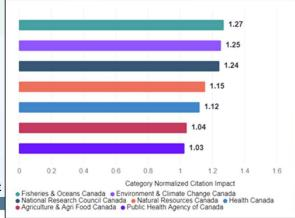
Category Normalized Citation Impact (CNCI) for FSLN Publications by Department, 1982-2020

CNCI for all FSLN publications from 1982 - 2020

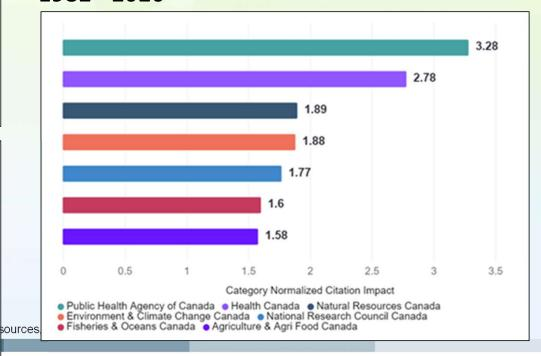
CNCI for non-OA FSLN publications from 1982 -2020

© Her Majesty the Queen in Right





CNCI for FSLN OA Publications from 1982 - 2020





Natural Resources



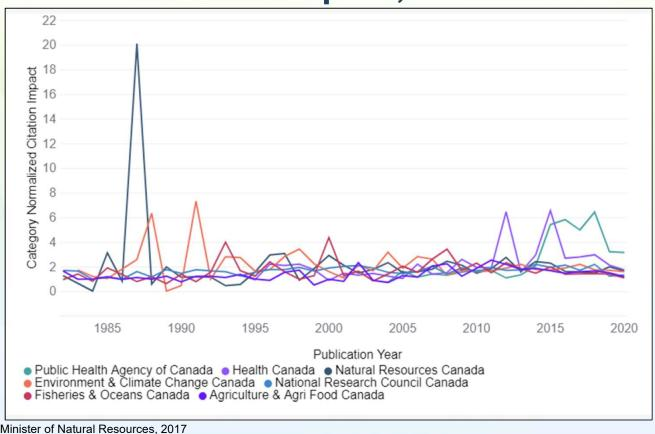


CNCI for FSLN Researchers' OA Outputs, 1982-2020

The global average CNCI being 1, a higher number represents an above average citation impact.

Spikes in CNCI:

- NRCan publications in the late 1980s.
- ECCC publications in 1980/90s.
- HC and PHAC publications in 2010s.





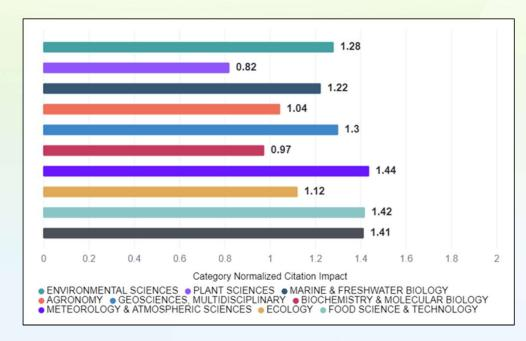


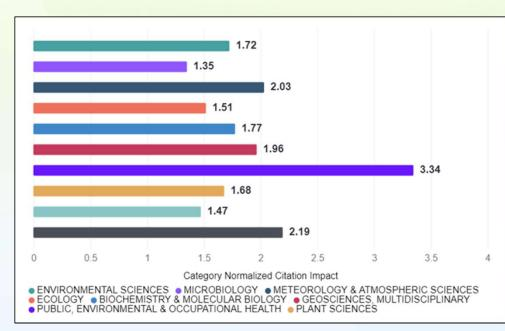


CNCI for FSLN Publications by Research Area, 1982-2020

CNCI for all FSLN publications from 1982-2020

CNCI for FSLN OA Publications from 1982-2020





© Her Majesty the Queen in Right of Canada, as represented by the Minister of Natural Resources, 2017

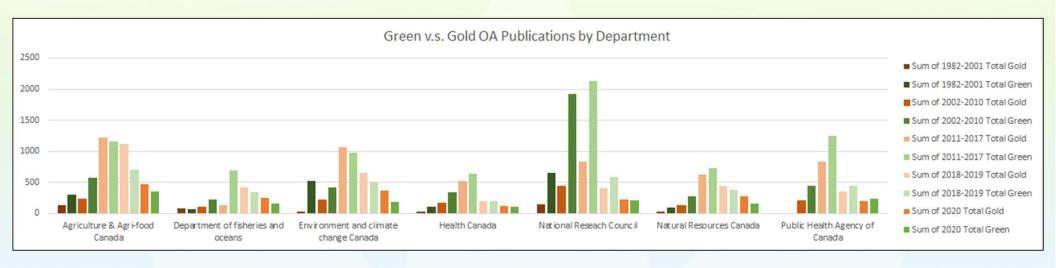


Natural Resources Canada





Gold & Green OA Output by FSLN Department, 1982-2020



© Her Majesty the Queen in Right of Canada, as represented by the Minister of Natural Resources, 2017

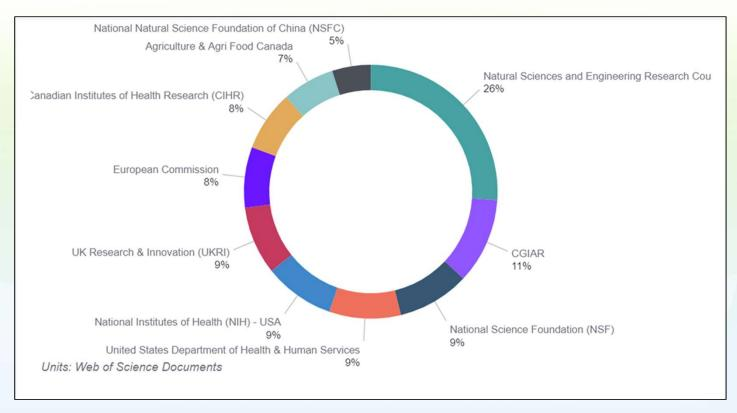


Natural Resources Canada





Top 10 Funders for FSLN Researchers' OA Output, 1982-2020



© Her Majesty the Queen in Right of Canada, as represented by the Minister of Natural Resources, 2017



Natural Resources Canada





Journals
Where FSLN
Researchers
are Most
Frequently
Publishing OA
Output, 19822020

0		
•	Diamond	$\cap \Delta$
	Diamona	\mathcal{O}

8 Gold OA

👸 Hybrid (Gold) OA

Immediate & delayed (hybrid Gold and Green) OA options

Тор	25 journals by OA Output (1982-2020)	Journal Normalized Citation Impac
PLO	SONE	1.2
ATN	OSPHERIC CHEMISTRY AND PHYSICS	1.1
	LIED AND ENVIRONMENTAL MICROBIOLOGY	0.9
8 SCIE	NTIFIC REPORTS	1.1
nor 🔒	RNAL OF BIOLOGICAL CHEMISTRY	0.8
8 POL	LTRY SCIENCE	0.93
PRO	CEEDINGS OF THE NATIONAL ACADEMY OF SCIENCES OF THE UNITED STATES OF AMERICA	1.3
AST	ROPHYSICAL JOURNAL	1.3
200	KEYS	1.4
nor 🔯	RNAL OF GEOPHYSICAL RESEARCH-ATMOSPHERES	1.7
(6) PLA	NT PHYSIOLOGY	0.8
8 REM	OTE SENSING	0.9
€ GEO	PHYSICAL RESEARCH LETTERS	1.8
OOL (9)	RNAL OF CLINICAL MICROBIOLOGY	0.9
B OPT	ICS EXPRESS	1.1
AN (G)	ADIAN JOURNAL OF PUBLIC HEALTH-REVUE CANADIENNE DE SANTE PUBLIQUE	1
€ ENV	IRONMENTAL HEALTH PERSPECTIVES	1.5
(6) MOI	NTHLY NOTICES OF THE ROYAL ASTRONOMICAL SOCIETY	1.4
nor (9)	RNAL OF VIROLOGY	1
8 BMC	GENOMICS	1.2
FRO	NTIERS IN PLANT SCIENCE	0.9
nor (9)	RNAL OF BACTERIOLOGY	0.9
(6) AST	RONOMY & ASTROPHYSICS	1.6
6 FRO	NTIERS IN MICROBIOLOGY	1
HEA	LTH PROMOTION AND CHRONIC DISEASE PREVENTION IN CANADA-RESEARCH POLICY AND PRACTICE	1,1

© Her Majesty the Queen in Right of Canada, as represented by the Minister of Natural Resources, 2017




Natural Resources Canada





Then Year 2020

- * Global demand for OA.
- Digital transformation became a reality.
- * How science is conceived, conducted, collaborated, and shared has changed permanently.
- * The world of library vendors shrunk.



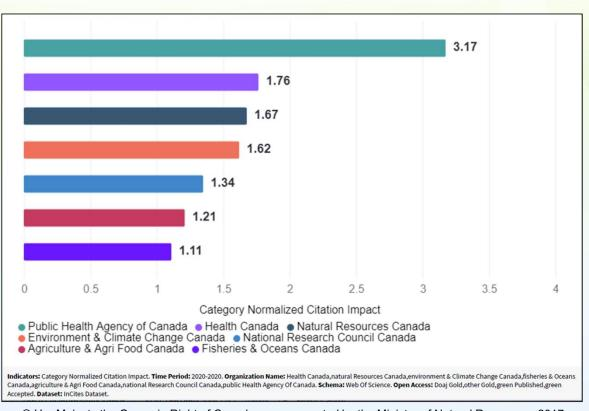


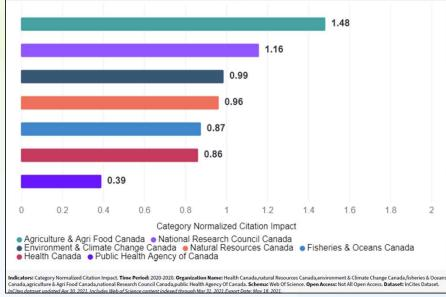






2020: CNCI for OA and for Non-OA Outputs





© Her Majesty the Queen in Right of Canada, as represented by the Minister of Natural Resources, 2017



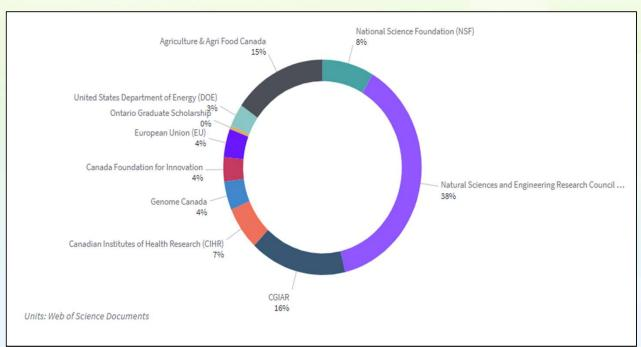
Natural Resources Canada

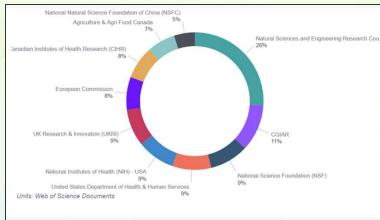




Authors: Lin, Ruccolo, & Pollock-Greenwood

Top 10 Funders for FSLN Researchers' OA Output, 2020





© Her Majesty the Queen in Right of Canada, as represented by the Minister of Natural Resources, 2017



Natural Resources





FSLN Research Collaborations, 2020



© Her Majesty the Queen in Right of Canada, as represented by the Minister of Natural Resources, 2017

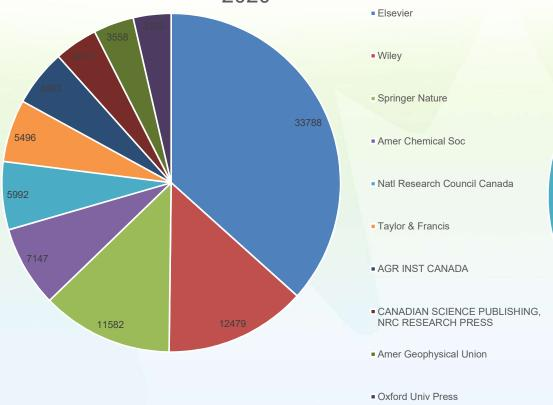


Natural Resources Canada

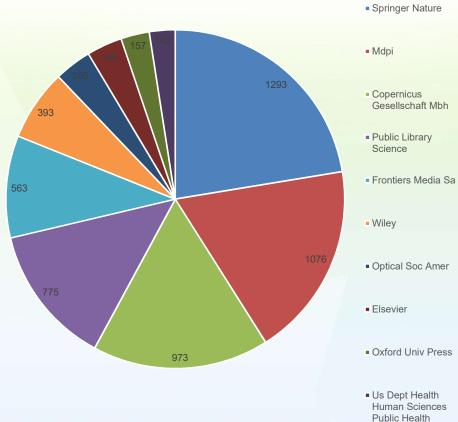




Top Ten Publishers by Number of Publications-2020



Top Ten Publishers in DOAJ - 2020



© Her Majesty the Queen in Right of Canada, as represented by the Minister of Natural Resources, 2017



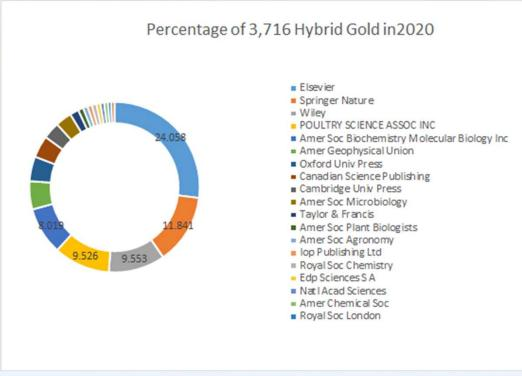
Natural Resources Canada Ressources naturelles Canada





Science

Cost of OA Publishing in FSLN: A Snapshot of Hybrid Gold Publishers in 2020



- *Average APC price by publisher ranges from 246 to 2,851 USD.
- ➤ In 2020, the estimated APC paid (subset of all Gold OA) by the 7 federal departments and agencies to hybrid gold publishers could range from 914,136 USD to 10,594,316 USD as calculated from the high and low end of average APCs above*.

*Morrison, H. (2019). APC price changes 2019 – 2018 by journal and by publisher. Sustaining the Knowledge Commons.

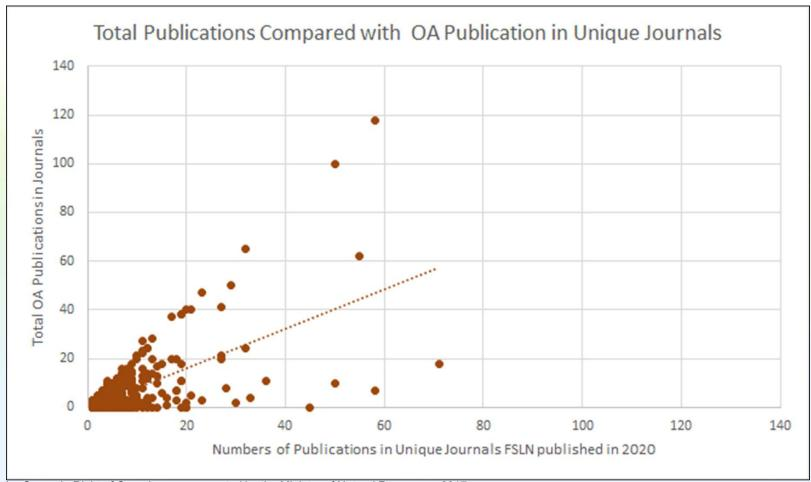
© Her Majesty the Queen in Right of Canada, as represented by the Minister of Natural Resources, 2017



Natural Resources Canada







© Her Majesty the Queen in Right of Canada, as represented by the Minister of Natural Resources, 2017



Natural Resources Canada





FSLN Researchers in 2020

- 3164 researchers published 1 or more documents, the highest being 37.
- 1217 out 3164 (39%) authors have deposited their papers in Green (repositories).
- 65 highly cited papers, 37 indexed in DOAJ, 43 other Gold, 56 deposited in Green.











Key Learnings and Discussion

- 1. OA mandates and policies.
- 2. Cost of OA.
- 3. Scholarly communications full cycle.
 - E.g. Journal policies for self-archiving green OA.
- 4. Roles of research libraries.
- 5. Open scholarship is a public good.









Questions

Thank you - Merci

Yongtao Lin: yongtao.lin@canada.ca

Marisa Ruccolo: marisa.ruccolo@Clarivate.com

Alana Pollock-Greenwood: alana.pollock-greenwood@canada.ca

© Her Majesty the Queen in Right of Canada, as represented by the Minister of Natural Resources, 2017



Natural Resources Ressources naturelles Canada Canada



